

Q1 2024 Results

May 10th 2024

Juan Lladó – Executive Chairman Eduardo San Miguel - CEO



- 1 Commercial Pipeline
- 2 Track first anniversary
- **3** Q1 2024 Financial Results
- 4 2024 Guidance



- 1 Commercial Pipeline
- 2 Track first anniversary
- **3** Q1 2024 Financial Results
- 4 2024 Guidance



1. Commercial pipeline

24 months commercial pipeline **Traditional EPC/EP/EPCm**

Contracts awarded (not in backlog)

FID expected within next 18 months

Potential conversion to EPC of on-going service contracts*

EUR 61bn

EUR 1.4bn

EUR 10bn

EUR 72bn



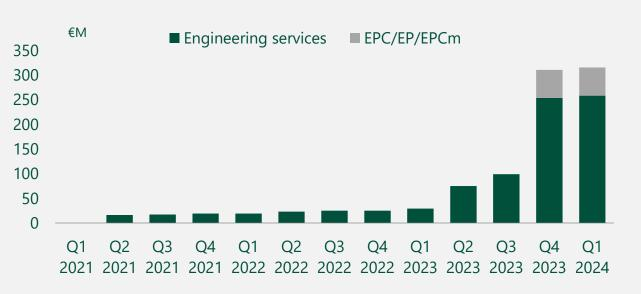
- 1 Commercial Pipeline
- **2** Track first anniversary
- **3** Q1 2024 Financial Results
- 4 2024 Guidance

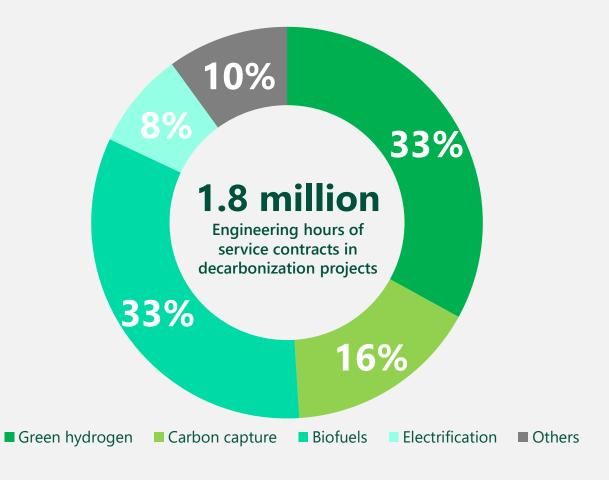


2. Track first anniversary

2.1. Very successful growth

EUR315m in accumulated awards in services for low carbon projects



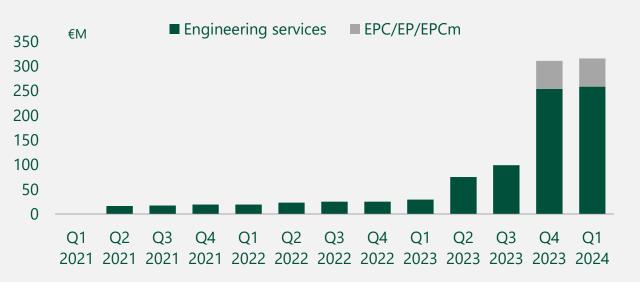


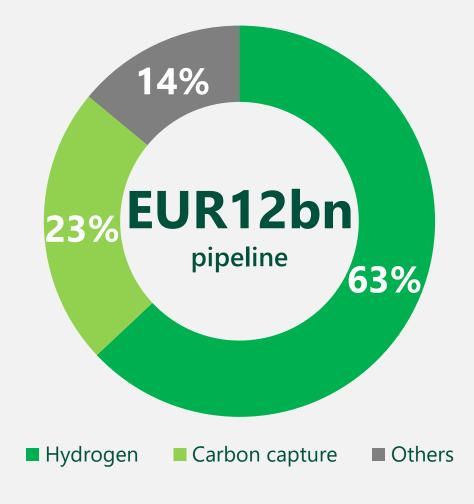


2. Track first anniversary

2.2. Strong pipeline in energy transition projects

EUR315m in accumulated awards in services for low carbon projects







- 1 Commercial Pipeline
- 2 Track first anniversary
- **3** Q1 2024 Financial Results
- 4 2024 Guidance



3. Q1 2024 Financial results

3.1. Highlights

Net Revenues EUR1bn

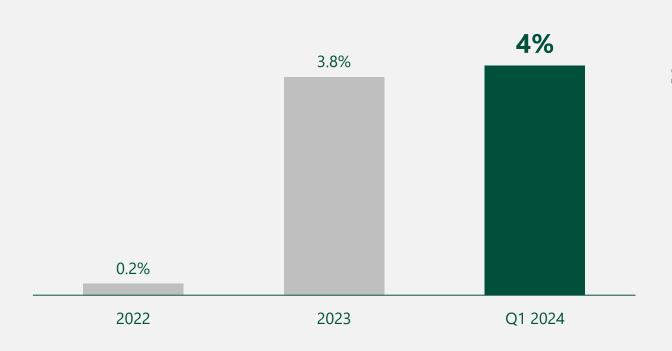
EBIT
EUR40m
4% EBIT margin

Net Cash⁽¹⁾ EUR333m



3. Q1 2024 Financial results

3.2. EBIT evolution



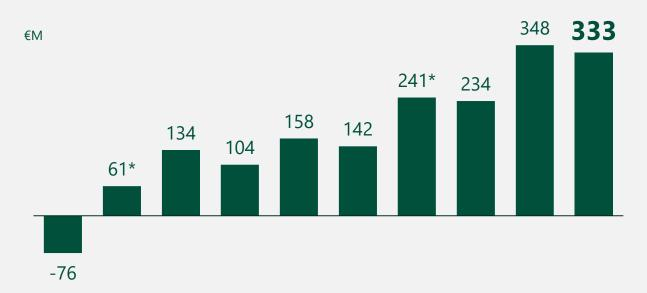
Margin recovery drivers will secure future evolution:

- Selective commercial approach
- Risk mitigation strategy
- Strong cost efficiency approach



3. Q1 2024 Financial results

3.3. Net cash evolution



FY 2021 Q1 2022 Q2 2022 Q3 2022 FY 2022 Q1 2023 Q2 2023 Q3 2023 FY 2023 Q1 2024

- Stable cash balance
- Riyas downpayment not included in Q1 2024 figure



- 1 Commercial Pipeline
- 2 Track first anniversary
- **3** Q1 2024 Financial Results
- 4 2024 Guidance



4. 2024 Guidance

4.1. 2024 Guidance

~€4.5bn

SALES

4%

EBIT MARGIN



4. 2024 Guidance

4.2. Capital Markets Day









Disclaimer

This document has been prepared by Técnicas Reunidas S.A. (the "Company") solely for use at presentations held in connection with the announcement of the Company's results.

This document contains forward-looking statements of the Company and/or its management. These forward-looking statements such as statements relating to the Company's or management's intent, belief or current expectations of the future growth in the Company's business and capital expenditure in the oil and gas industry in general are subject to risks and variables that are beyond the Company's control and that could materially and adversely affect the outcome and financial effects of the facts expressed implied or projected herein.

The Company is under no obligation to update or keep current the information contained in this presentation including any looking forward-statements or to correct any inaccuracies that may later become apparent.

No representation or warranty express or implied is made as to and no reliance should be placed on the fairness accuracy completeness or correctness of the information or opinions contained herein. None of the Company or any of its affiliates advisors or representatives shall have any liability whatsoever for any loss arising from any use of this document or its contents or otherwise arising in connection with this document.

This document is only provided for information purposes and does not constitute nor may it be interpreted as an offer to sell or exchange or acquire or solicitation for offers to purchase any share in the Company in any jurisdiction in which (or to any person to whom) it would be unlawful to make such solicitation. Any decision to buy or invest in shares in relation to a specific issue must be made on the basis of the information contained in the relevant prospectus filed by the Company in relation to such specific issue.

This document also contains, in addition to the financial information prepared in accordance with International Financial Reporting Standards ("IFRS") and derived from our financial statements, alternative performance measures ("APMs") as defined in the Guidelines on Alternative Performance Measures issued by the European Securities and Markets Authority (ESMA) on 5th October 2015 (ESMA/2015/1415en) and other non-IFRS measures ("Non-IFRS Measures"). These financial measures that qualify as APMs and non-IFRS measures have been calculated with information from the Company; however those financial measures are not defined or detailed in the applicable financial reporting framework nor have been audited or reviewed by our auditors.

The Company uses these APMs and non-IFRS measures when planning, monitoring and evaluating its performance. The Company considers these APMs and non-IFRS measures to be useful metrics for its management and investors to compare financial measure of historical or future financial performance, financial position, or cash flows. Nonetheless, these APMs and non-IFRS measures should be considered supplemental information to, and are not meant to substitute IFRS measures. Furthermore, companies in the Company's industry and others may calculate or use APMs and non-IFRS measures differently, thus making them less useful for comparison purposes.

For further details on APMs and Non-IFRS Measures, including its definition and explanation, please see the section on "Alternative performance measures" (page 116 et seq.) of the integrated annual report for the fiscal year ended in 31 December 2023 of the Company, published on 29 February 2024. Additionally, for further details on the calculation and reconciliation between APMs and Non-IFRS Measures and any applicable management indicators and the financial data of the period ended 31 March 2024 please see the section on "Alternative performance measures" of Q1 2024 results report document, published on 10th May 2024. All the documents are available on the Company's website (www.tecnicasreunidas.es).