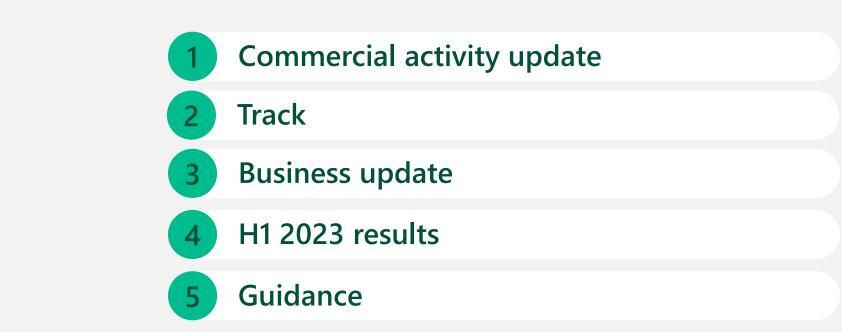


H1 2023 Results

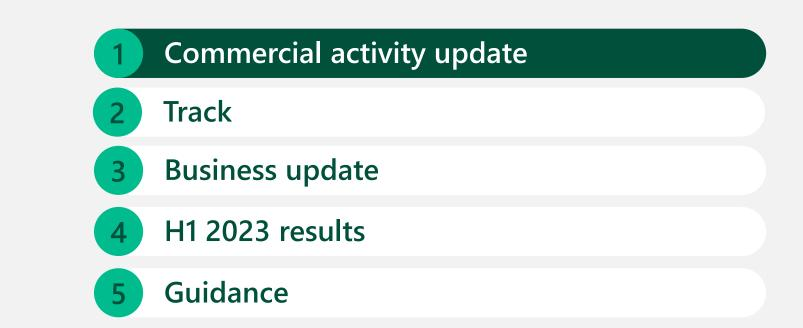
July 28th 2023

Juan Lladó – Executive Chairman Eduardo San Miguel - CEO

Index



Index



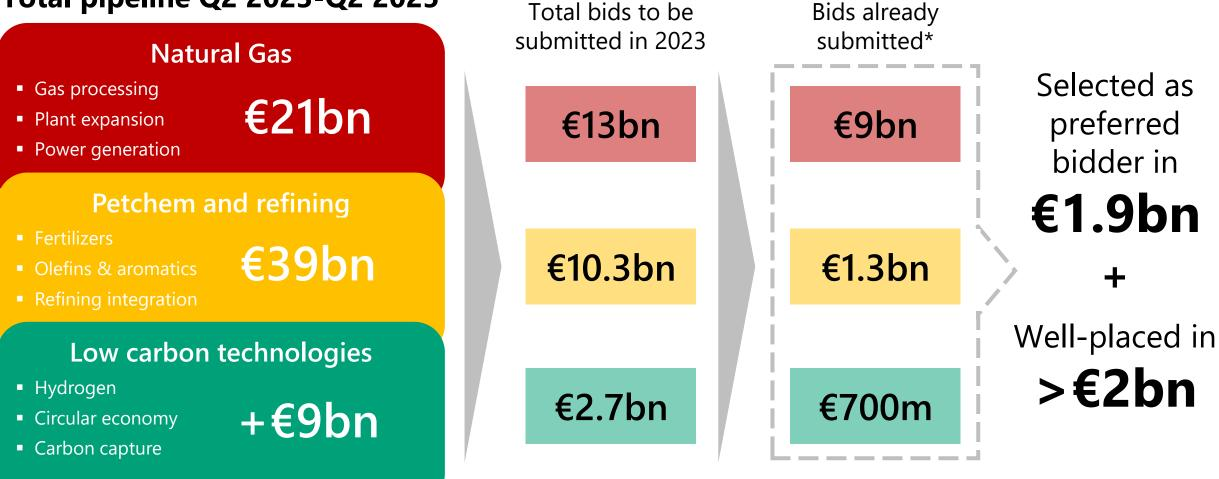
Juan Lladó – Executive Chairman



Commercial activity update

We have been selective and we have been selected

Total pipeline Q2 2023-Q2 2025



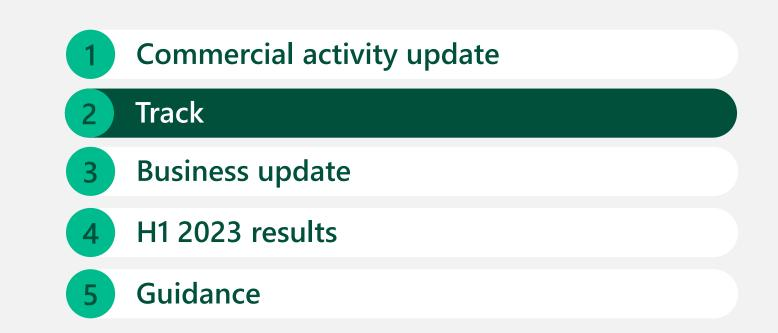


Commercial activity update

More than 5 billion euros expected of new awards for 2023

YTD awards	Selected as preferred bidder in			Well-placed in	2023 awards
€1.8bn	+	€1.9bn	+	> €2bn =	€5bn+
 ✓ Kazazot (€1.2bn) ✓ Hanseatic (€0.5bn) 					
✓ Track: Cepsa, Repsol and Atlas Agro (approx. €0.1bn)					

Index



Juan Lladó – Executive Chairman



Track

Determined steps in low carbon technologies

FEED OBE for a **zero-carbon fertilizer** plant

CEPSR EPCm for **second-generation biofuels** plant





EPm for **electrification** of 2 industrial complexes



MoU to develop low carbon technologies projects



New US office opening for project development

Engineering services for European green ammonia project



Track

Determined steps in low carbon technologies

FEED OBE for a **zero-carbon fertilizer** plant

EPCm for **second-generation biofuels** plant



CEPSA





ATLAS AGRO

MoU to develop low carbon technologies projects

EPm for **electrification** of 2 industrial complexes

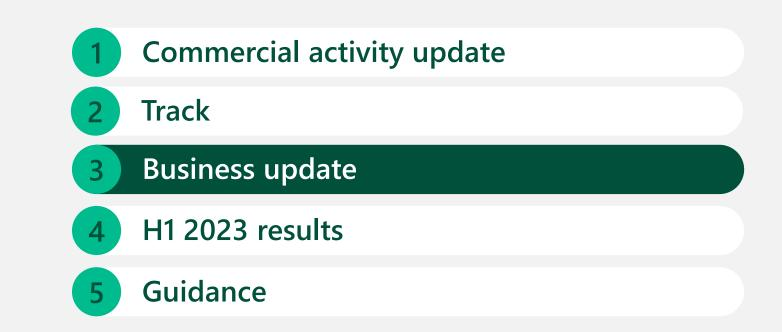


New US office opening for project development

Engineering services for European green ammonia project



Index



Eduardo San Miguel – CEO



Business update

Main operational milestones of TR's current backlog

Natural Gas

Petrochemicals





- Engineering and Procurement completed
- Modules load out completed





Olefins Project

- Wash tower transport completed
- Heavylifting erection campaign







Business update

Main operational milestones of TR's current backlog





ExonMo

Crisp Refinery

- Continuing progress on shipments from module fabrication yards
- Project reactors installation completed







Business update

TR's worldwide workforce evolution



We are ready to address the large investment supercycle

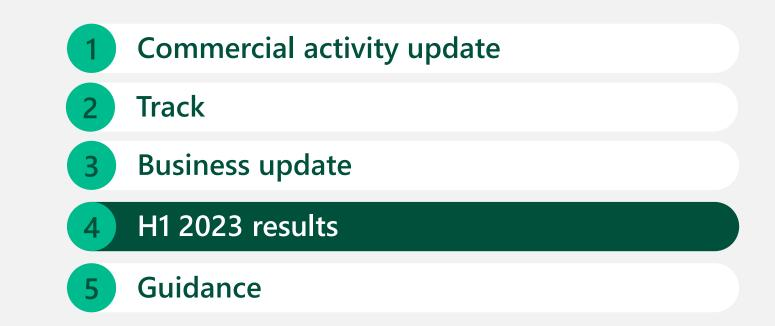
Madrid technology hub and the different operational centers (Middle East, India, Chile,...) increase its workforce:

+15% YoY since June 2022 (to approx. 8,700)



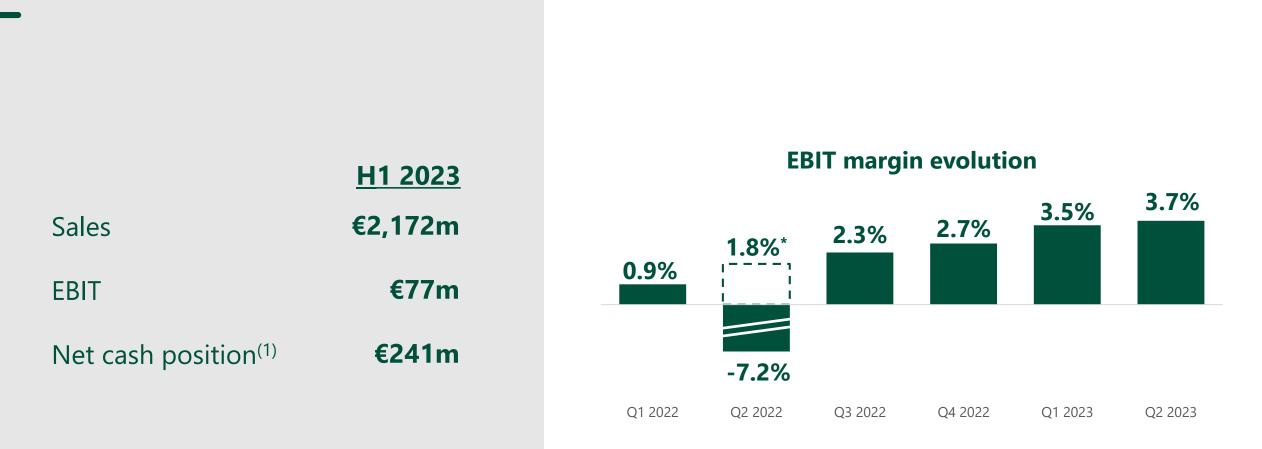


Index



Eduardo San Miguel – CEO

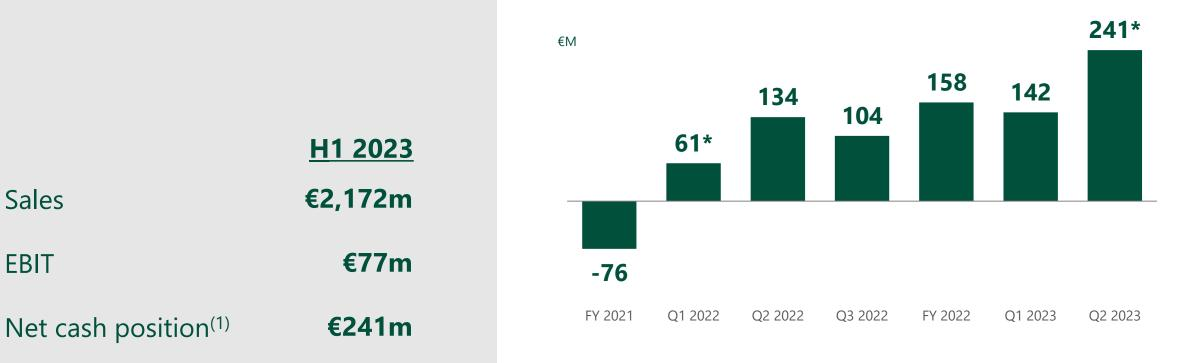




H1 2023 results



Net cash evolution





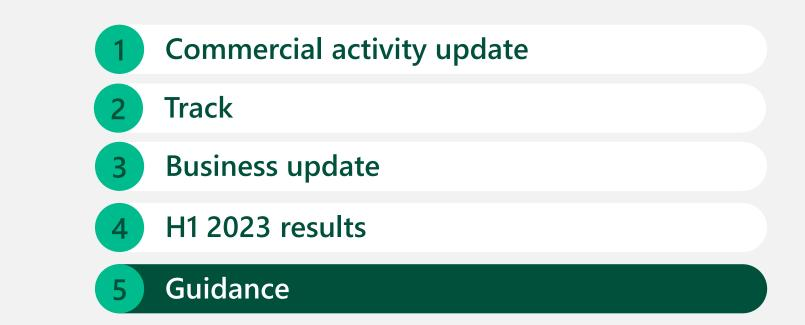
Solid cash position after successful capital increase



€48m debt repayment during Q2 2023

H1 2023 results

Index



Juan Lladó – Executive Chairman





€5bn+ €4bn 4% AWARDS SALES EBIT MARGIN





Disclaimer

This document has been prepared by Técnicas Reunidas S.A. (the "Company") solely for use at presentations held in connection with the announcement of the Company's results.

This document contains forward-looking statements of the Company and/or its management. These forward-looking statements such as statements relating to the Company's or management's intent, belief or current expectations of the future growth in the Company's business and capital expenditure in the oil and gas industry in general are subject to risks and variables that are beyond the Company's control and that could materially and adversely affect the outcome and financial effects of the facts expressed implied or projected herein.

The Company is under no obligation to update or keep current the information contained in this presentation including any looking forward-statements or to correct any inaccuracies that may later become apparent.

No representation or warranty express or implied is made as to and no reliance should be placed on the fairness accuracy completeness or correctness of the information or opinions contained herein. None of the Company or any of its affiliates advisors or representatives shall have any liability whatsoever for any loss arising from any use of this document or its contents or otherwise arising in connection with this document.

This document is only provided for information purposes and does not constitute nor may it be interpreted as an offer to sell or exchange or acquire or solicitation for offers to purchase any share in the Company in any jurisdiction in which (or to any person to whom) it would be unlawful to make such solicitation. Any decision to buy or invest in shares in relation to a specific issue must be made on the basis of the information contained in the relevant prospectus filed by the Company in relation to such specific issue.

This document also contains, in addition to the financial information prepared in accordance with International Financial Reporting Standards ("IFRS") and derived from our financial statements, alternative performance measures ("APMs") as defined in the Guidelines on Alternative Performance Measures issued by the European Securities and Markets Authority (ESMA) on 5 October 2015 (ESMA/2015/1415en) and other non-IFRS measures ("Non-IFRS Measures"). These financial measures that qualify as APMs and non-IFRS measures have been calculated with information from the Company; however those financial measures are not defined or detailed in the applicable financial reporting framework nor have been audited or reviewed by our auditors.

The Company uses these APMs and non-IFRS measures when planning, monitoring and evaluating its performance. The Company considers these APMs and non-IFRS measures to be useful metrics for its management and investors to compare financial measure of historical or future financial performance, financial position, or cash flows. Nonetheless, these APMs and non-IFRS measures should be considered supplemental information to, and are not meant to substitute IFRS measures. Furthermore, companies in the Company's industry and others may calculate or use APMs and non-IFRS measures differently, thus making them less useful for comparison purposes.

For further details on APMs and Non-IFRS Measures, including its definition and explanation, please see the section on "Alternative performance measures" (page 116 et seq.) of the integrated annual report for the fiscal year ended in 31 December 2022 of the Company, published on 28th February 2023. Additionally, for further details on the calculation and reconciliation between APMs and Non-IFRS Measures and any applicable management indicators and the financial data of the three-month period ended 31 March 2023 please see the section on "Alternative performance measures" of Q1 2023 results report document, published on 12th May 2023. All the documents are available on the Company's website (www.tecnicasreunidas.es).



Track: Agreement with IFC

Building platforms for growth in low carbon technologies in Europe







Co-development of low carbon technologies projects in Eastern European countries

Geographic scope: +10 countries in Eastern Europe; initial focus on Poland, Bulgaria, Romania and Serbia

Technology scope: Hydrogen and derivatives, biofuels and carbon capture

