

Juan Lladó CEO

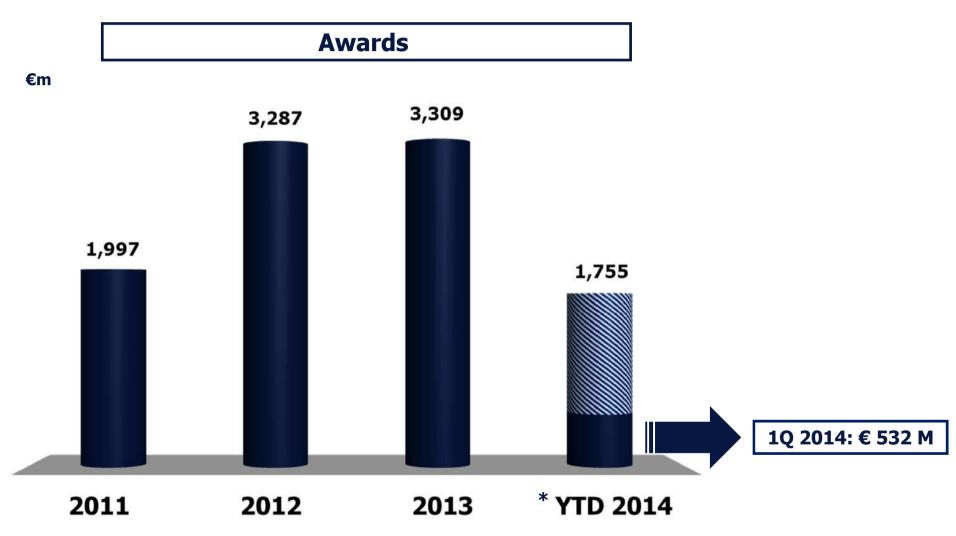
First Quarter 2014 Results Presentation



- > AWARDS & BACKLOG
- > 1Q 2014 FINANCIAL RESULTS
- > OUTLOOK

# **1Q 2014 AWARDS**

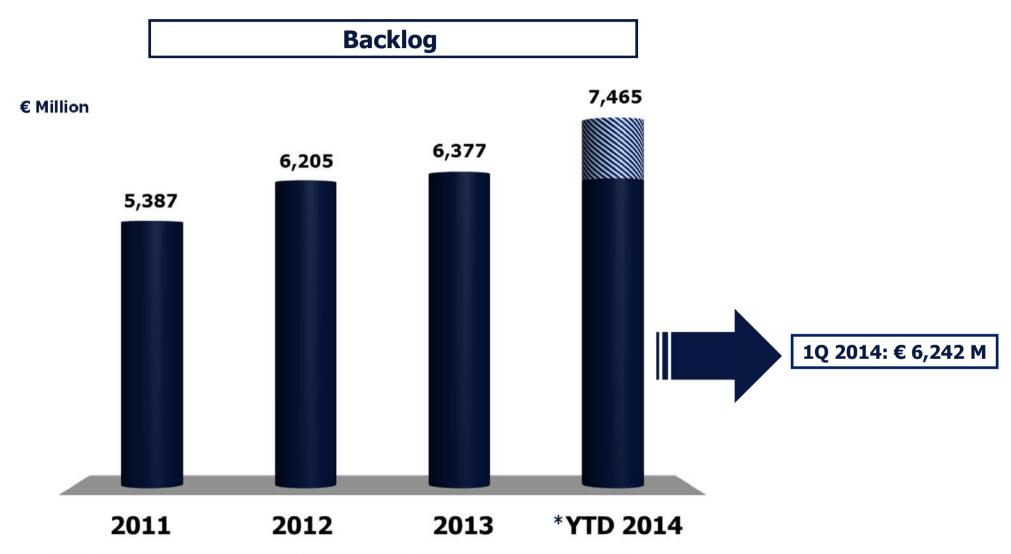




\*YTD awards includes 1Q 2014 plus the Jazan IGCC project

# **1Q 2014 BACKLOG**





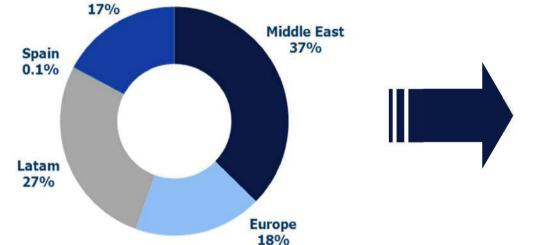
\*YTD Backlog calculated as 1Q 2014 plus the award of Jazan IGCC project

### **BACKLOG GEOGRAPHICAL SPLIT**

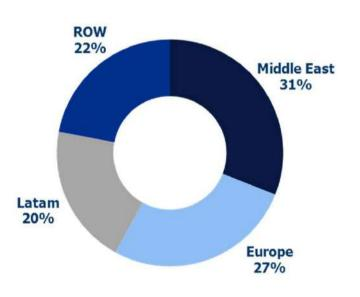




ROW



## \*YTD 2014



€ 6,205 M

€ 7,465 M

#### **RECENT AWARDS**



#### IGCC Jazan, Saudi Arabia





#### **Highlights**

- LSTK contract for the Utilities and Common Area package of the Jazan IGCC project for Saudi Aramco in Saudi Arabia.
- ➤ The largest gasifier based power facility in the world, 2,110,000 Nm3/h syngas capacity.
- Contract scope: Utilities and Off-sites (tanks, buildings, water treatment system, waste water treatment plant, cooling water systems, RO units and common pipe racks).
- Contract value: approx. USD 1,700 M.
- Saudi Aramco is the Saudi Arabian state owned oil company, one of the largest oil reserves and oil production companies worldwide.

## **1Q 2014 AWARDS**



### Sturgeon refinery, Canada





#### **Highlights**

- North West Redwater Partnership is a 50/50 JV between Canadian Natural Resources Limited and North West Upgrading Inc.
- ➤ EPC contract for two refining units of the first phase of the Sturgeon refinery in Alberta, Canada.
- Contract value: CAD 580 M.
- > Project includes: light ends recovery unit and sulphur plant unit.
- > Sturgeon refinery processing capacity: 78,000 bpd of synbit / dilbit bitumen.

## **1Q 2014 AWARDS**



#### Ashuganj CCGT, Bangladesh



ASHUGANJ POWER STATION COMPANY LTD.

#### **Highlights**



- EPC contract for a new CCGT in Ashuganj, Bangladesh.
- Project includes: project management, engineering, procurement and construction of a 380 MW CCGT.
- Contract value: USD 300 M.
- ➤ Ashuganj Power Station Company Ltd. is a state owned company by the Bangladesh Power Development Board. The Ashuganj CCGT is the second largest power station in the country.



### > AWARDS & BACKLOG

- > 1Q 2014 FINANCIAL RESULTS
- > OUTLOOK

# **FINANCIAL RESULTS**

## **Profit and Loss Account**

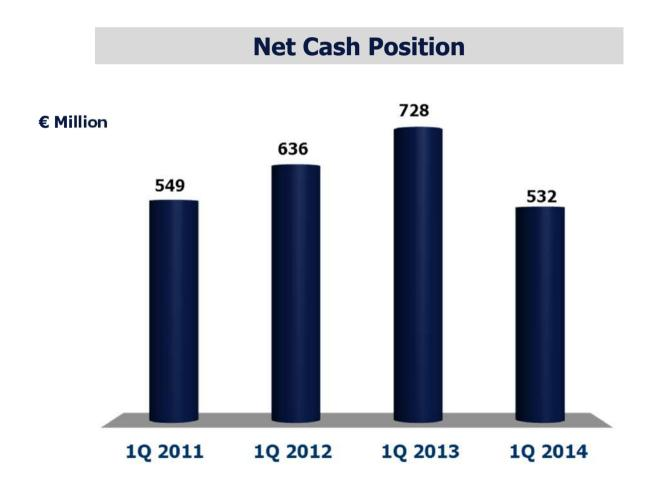


	1Q 2014	1Q 2013	<u>Var.</u>	2013
<b>€</b> Million				
Revenues	728.4	690.9	5.4%	2,846.1
EBITDA	40.0	40.0	0.0%	157.3
EBIT	37.2	37.8	-1.7%	148.0
Margin	5.1%	5.5%		5.2%
<b>Net Financial Results</b>	1.3	2.5		5.3
<b>Profit Before Taxes</b>	38.4	40.4	-5.2%	150.5
Taxes	-6.1	-5.6		-22.0
Net Income	32.3	34.8	-7.4%	128.5

#### **NET CASH POSITION AND DIVIDENDS**



- > 1Q 2014 Net cash position: € 532 million
- > 2013 Dividend proposal: € 75 million (€ 35.8 million paid in January)





- > AWARDS & BACKLOG
- > 1Q 2014 FINANCIAL RESULTS
- > OUTLOOK

#### **OUTLOOK**



- > Successful diversification strategy:
  - Clients
  - Geography
  - Business
- > Quality in execution
- > Strengthen relationships with existing and new customers
- > Growth opportunities to TR:
  - Business: oil & gas, chemicals, power
  - New markets: USA, Asia, North Africa
  - Existing markets: Middle East, Latam, Europe and Canada

#### **Disclaimer**



This document has been prepared by Tecnicas Reunidas S.A. (the Company) solely for use at presentations held in connection with the announcement of the Company's results for the first quarter 2014.

This document contains forward-looking statements of the Company and/or its management. These forward-looking statements such as statements relating to the Company's or management's intent belief or current expectations of the future growth in the Company's business and capital expenditure in the oil and gas industry in general are subject to risks and variables that are beyond the Company's control and that could materially and adversely affect the outcome and financial effects of the facts expressed implied or projected herein.

The Company is under no obligation to update or keep current the information contained in this presentation including any looking forward-statements or to correct any inaccuracies that may later become apparent.

No representation or warranty express or implied is made as to and no reliance should be placed on the fairness accuracy completeness or correctness of the information or opinions contained herein. None of the Company or any of its affiliates advisors or representatives shall have any liability whatsoever for any loss arising from any use of this document or its contents or otherwise arising in connection with this document.

This document is only provided for information purposes and does not constitute nor may it be interpreted as an offer to sell or exchange or acquire or solicitation for offers to purchase any share in the Company. Any decision to buy or invest in shares in relation to a specific issue must be made on the basis of the information contained in the relevant prospectus filed by the Company in relation to such specific issue.













